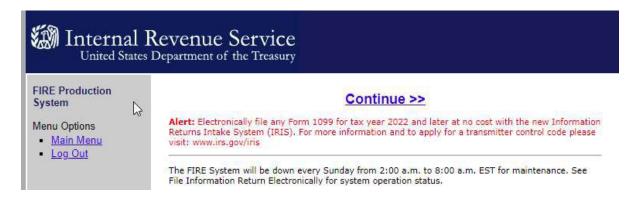
How to file for an extension for Tax Year 2024 --

Go to https://Fire.IRS.Gov

If you are unable to access FIRE system with previous years login, you should file an extension and contact the IRS for assistance. Click "Fill-In Ext 8809 Only" this will provide extra time to contact the IRS to inquire about your FIRE login.





If able to log into the FIRE site without issues, click **Log On** with your FIRE User ID and Password (if you have not created an account, click on **Create New Account**).



FIRE Production System

Menu Options

- Send Information Returns
- Check File Status
- **Extension of Time** Request
- Email
- Change Password
- Update Account
- Change PIN
 Change Secret Phrase
- Log Out

Where Do I Go From Here?

If you want to electronically file 1042-5, 1097, 1098, 1099, 3921, 3922, 5498, 8027, W-2G and 8955-SSA click the Send Information Returns menu option on the left to begin the Electronic Filing process.

Please note: This system does not support fill-in forms, you must have software to create the electronic file. However, this system does offer a fill-in option for submitting Form 8809, Application for Extension of Time to File Information Returns.

Electronic Filing Deadlines TY 2023 Due Dates for electronic filing:

Welcome to the Filing Information Returns **Electronically System**

To obtain a Transmitter Control Code for FIRE you must submit an Information Returns Application for TCC located on irs.gov. The FIRE TCC can only be used with the FIRE System.

Alert: ALERT The August 1, 2023, deadline to claim your legacy TCC has passed. If you did not start your IR TCC application by the deadline, and you have a requirement to file electronically, ou must apply for a new TCC. Visit IRS.gov/FIRE for nstructions

Happy New Year

Click on Extension of Time Request

Internal Revenue Service United States Department of the Treasury

FIRE Production System

Menu Options

- Main Menu
- Log Out

Extension of Time Options

Fill-In Extension Form

The fill-in form option is used in lieu of Form 8809. Application for Extension of Time To File Information Returns. (This does not apply to the 'Upload an Extension File' below.) This option will give you an instant approval of your original extension request if the application is completed and accepted.

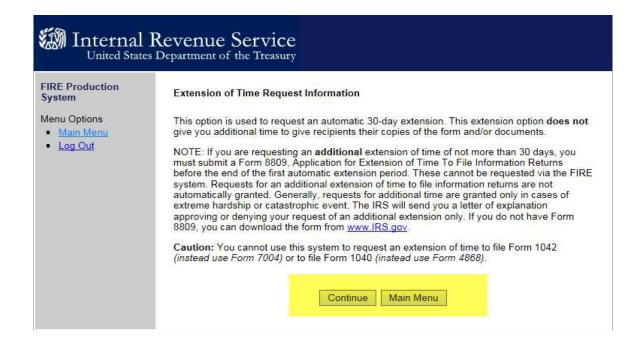
Summary of Fill-In Extension Form

This option will display all extension requests that a user has submitted for their User ID via the fill-in extension form option on FIRE for current and 1 prior year.

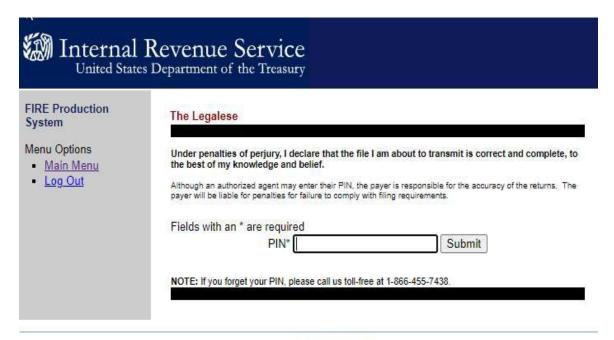
Upload an Extension File

This option is used to upload a file to request an extension for multiple payers. The file must be in the record format according to Publication 1220.

Click on File-In Extension Form



Review and select either Continue or Main Menu (Cancel)

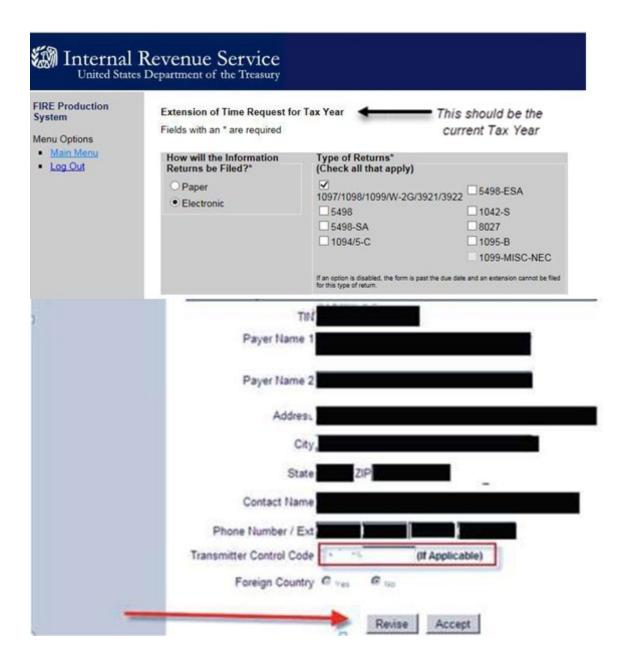


FIRE Privacy Policy

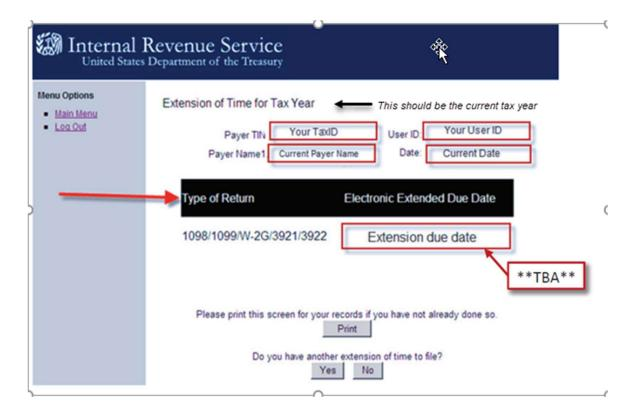
Enter your **PIN** and click **Submit**.

FIRE Production System Menu Options Main Menu Log Out	Extension of Time Request for Tax Year This should be current Tax Year	
	How will the Information Returns be Filed?* ○ Paper ○ Electronic Type of Returns* (Check all that apply) ○ 1097/1098/1099/W-2G/3921/3922 □ 5498-ES □ 1094/5-C □ 1095-B □ 1099-MI If an option is disabled, the form is past the due date and an extension for this type of neturn.	SC-NEC
	Payer's/Filer's Information	
	Payer Name 1* Payer Name 2 Address* City* State* Contact Name Phone Number / Ext Transmitter Control Code Foreign Country No Yes	

Complete the fields and click **Submit**



Verify the information entered and then click Revise or Accept



The extension due date to file your IRSTAX 2024 1099-s with the IRS without penalty is May 2nd, 2025 ** - ,

Note: the extension must be filed at FIRE site by 4/1/2025 to ensure your extension is validated by IRS. The IRSTAX file must be uploaded by 5/2/2025 to avoid any late penalty.

Remember to Click Print and save.